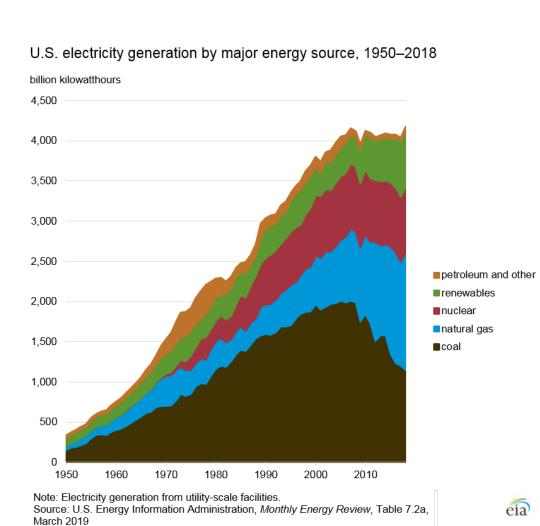
Economic, Environmental, and Regulatory Feasibility of Rare Earth Element Mining in the Powder River Basin By: Lauren Miller under the guidance of Dr. David Finnoff

Introduction

Wyoming has long been known for its coal deposits and coalfired electricity generations. However, with many energy outlooks predicting long term decline in coal markets, places such as Campbell County situated in the Powder River Basin (the area with the most coal production in Wyoming) may need to diversify local economies in order to maintain local job markets and financial welfare. One proposed new industry



lies in rare earth mineral mining. The category of rare earth minerals consist of the Lanthanide series as well as often Scandium and Yttrium (sometimes referred to as REYs with these two additions). There is an increased demand for REE's because of current trade wars with China (who holds nearly total market power in rare

earth production). Three different production models (see Table 1 below) were considered and a cost benefit analysis was performed upon all scenarios. Different variables were manipulated to test sensitivities within the BCA ratios.

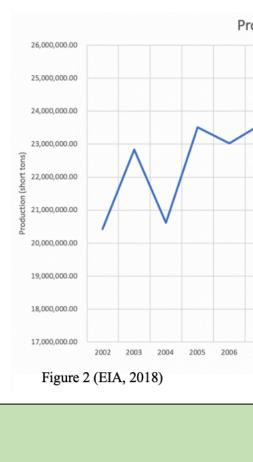
	SCENARIO 1	SCENARIO 2	SCENARIO 3
PRODUCTION MODEL	Dual Production – New production of REY materials from raw coal while continuing with current coal production for energy usage	New Primary Production – Production of REY materials from raw coal in a new production facility	New Secondary Production – Production of REY materials from fly a and coal byproducts
FUEL COAL PRODUCTION?	Yes	No	Yes

Table 1 – BCA Scenarios

Regulations

The safety of mine workers in the United States is regulated by the Mining Safety and Health Administration (MSHA). While rare earths are listed under MSHA's mining industries and they hold the regulatory power over the human health standards of the proposed mines, there could be safety hazards which are not as well-known as other more common industries such as coal mining (MSHA, 2019). Environmental safety regulations are under the power of the Environmental Protection Agency. The EPA has already made precautionary steps towards effective regulations and has established the Technologically Enhanced Naturally Occurring Radioactive Material (TENORM) program which places regulations about the waste produced in the rare earth production and waste cycles (EPA, 2018). However, this focuses on the material post-processing and may still leave gaps for environmental protection during mining and production phases. Additionally, processing coal ash could prove difficult from a regulatory perspective. Coal ash is a highly regulated material. There are regulations about what constitutes an appropriate secondary use for the product. This could cause issues when beginning to implement a program such as Scenario 3 (secondary production). All of these regulations can extend the time to start up and be costly to follow.

While energy markets can be unstable, some general trends can be observed in the mining industry employment in the last several years. Though there was a fairly steady growth until around 2010, the years since have shown a small, but clear, downward trend in the overall number of mining employees (see Figure 3 at right). The production



For this particular situation, it is important to note that the development of the PPF: Coal and Rare Earths rare earth mine would likely need to be at least not in conflict with, if not in cooperation with, existing coal mines due to community reliance and geographic proximity as well as the possibility of dual or secondary production. So the Business-as-usual distribution of resources between coal and rare earths needs to be considered. Looking at Figure 4 at right helps illustrate the possible efficiency of the separate proposed scenarios for implementing a mine. While it may not be possible to precisely pick the success of each scenario, they can be estimated. For example, producing just coal or just rare earths is an efficient use of capital and labor, Key • - Solely Coal - Solely Rare Earth leading to a place on the PPF above. However, the secondary production and dual - Dual Production - Secondary Production production models cannot be as easily placed, but a guess may be ventured. In Scenario 3 (secondary production), the full amount of coal can be produced with Rare Earth (kilograms) the full amount of rare earth also being produced, leading to an outward shift in the PPF. In Scenario 2 (dual production), it is difficult to predict exactly where the scenario will go. The implementation of the rare earth production will likely lead to a decline in production of coal. However, it is unclear if this will be efficient and be on the PPF, be lacking efficiency or be above the current PPF. The benefit-cost analysis gives better insight into how

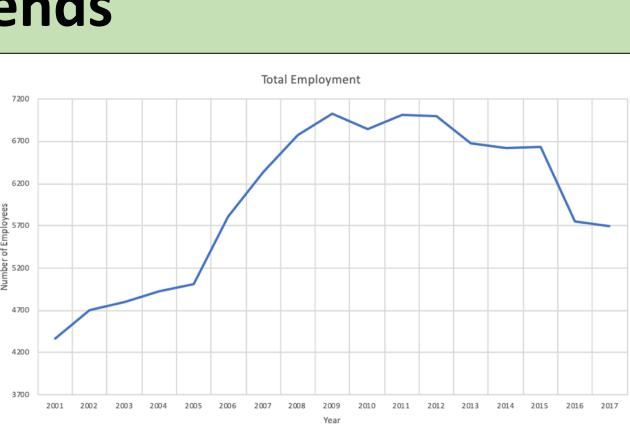
	Sen	sitivities in the	e BCA Ratios		
Human Health	\$1/ton coal \$1/kg of REE	\$.05/ton coal \$.05/kg of REE	\$.05/ton coal \$.05/kg of REE	\$.05/ton coal \$.05/kg of REE	\$.05/ton coal \$.05/kg of REE
Salary	89,311	65,000	89,311	89,311	89,311
Employees	300	300	400	300	300
Discount Rate	5%	5%	5%	8%	5%
Environmental Costs	Coal	Coal	Coal	Coal	¹ /2 Coal
Scenario 1 (BCA Ratio)	1.6019	1.6022	1.6017	1.5669	1.6438
Scenario 2 (BCA Ratio)	1.7755	1.7758	1.7753	1.736	1.8245
Scenario 3 (BCA Ratio)	1.6865	1.6869	1.6864	1.6497	1.7307

availability of information. The sensitivity analysis also allows insight into which estimates may need to be investigated more thoroughly to produce a more accurate investment risk estimation. The overall BCA ratios were all between 1.5 and 1.8. This is a positive finding and indicates that all situations in the table above would be cost effective investments. However, this is still a rather low BCA ratio so it may not be as enticing to a traditional investor. However, if the government were to subsidize a portion of the project this ratio could significantly increase. From my findings, single-stream raw coal production has the highest BCA ratio followed by the secondary production of rare earth from ash. One factor which could alter these results would be a better estimation of environmental costs which would likely not be possible until a specific mine site was chosen but could potentially lower the BCA of the single-stream scenario.

Summer Undergraduate Research in Economics (SURE) 2019 at the University of Wyoming

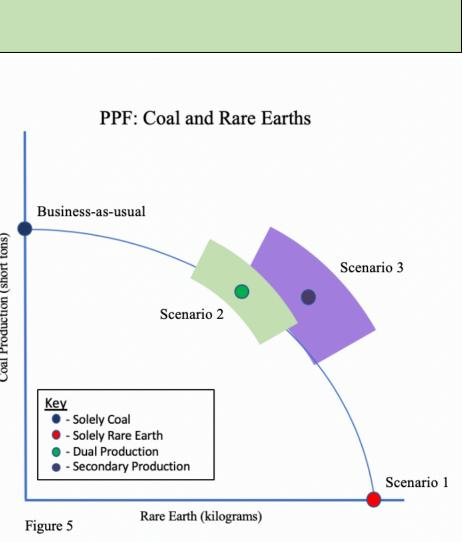
Coal Market Trends

averages show a similar trend, although less predictable. There is a clear decline since the peak which occurred



near 2011. There are a few reasons for these changes including mine closures, contract changes, regulation changes, and changing technology. However, the severe dip in production does not appear to be recovering, and according to many energy projections, will continue to fall into disuse.

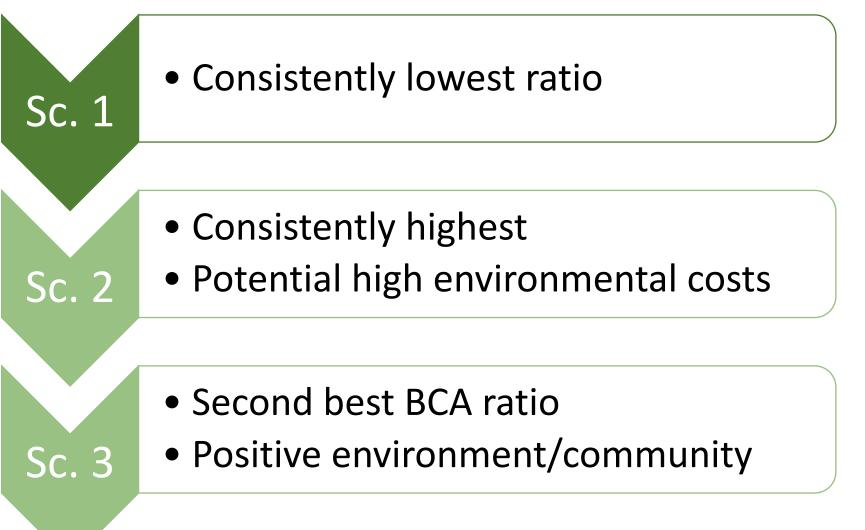
Cost Benefit Analysis



the different scenarios will perform. In the BCA, certain variables were manipulated (human health costs, salary, number of employees, discount rate, and environmental costs), and shows through the BCA ratios which components are more able to flex and which could cause more drastic changes to costs or revenues. The BCA had to be established on a variety of assumptions and estimations due to

Conclusions

The BCA resulted in ratios above 1 in all three scenarios. As the variables were manipulated to test sensitivities, the BCA ratios all remained between 1.5 and 1.8, indicating a cost effective investment, although still a fairly low ratio. The discount rate was the variable which had the most drastic impact when manipulated. Scenario 2 (single-stream production) consistently had the highest ratio followed by Scenario 3 (secondary ash production). Scenario 1 (dual production) consistently had the lowest BCA ratios. From the initial gathering of data, the pursual of a single stream rare earth facility from raw coal seems the most profitable. However, to supplement the coal industry and to accommodate an easier energy transition and maintain current labor forces, adding a secondary production to an existing coal mine may be the best from the perspective of profitability, environmental benefits (repurposing an environmental hazard, which there is an abundance of), and local economy.



Acknowledgments

The research of this project was financially supported by the Wyoming Summer Undergraduate Research in Economics (SURE) program at the University of Wyoming and was conducted under Dr. David Finnoff. Funding was also supplied through the University of Wyoming Honors Program. Special thanks to Davin Bagdonas and others in the College of Energy Resources at UW and others throughout the university for direction and aid throughout the process.

References

Abowd, J. M., & Ashenfelter, O. C. (1981). Anticipated unemployment, temporary layoffs, and compensating wage differentials. In <i>Studies in labor markets</i> (pp. 141-170). University of Chicago Press.
Ali, S. (2014). Social and environmental impact of the rare earth industries. <i>Resources</i> , 3(1), 123-134.
Brand, J. E., Levy, B. R., & Gallo, W. T. (2008). Effects of layoffs and plant closings on subsequent depression among older workers. <i>Research on aging</i> , 30(6), 701-721.
Bureau of Labor Statistics. (2019). [State and Area Employment, Hours, and Earnings - Mining and Logging - Wyoming]. Published data.
Cronshaw, I. (2015). World Energy Outlook 2014 projections to 2040: natural gas and coal trade, and the role of China. Australian Journal of Agricultural and Resource
Economics, 59(4), 571-585.
Department of Energy. (2019). Estimated Rare Earth Reserves and Deposits. Retrieved from https://www.energy.gov/maps/estimated-rare-earth-reserves-and-deposits
EIA. (2018). Wyoming State Energy Profile - U.S. Energy Information Administration - EIA - Independent Statistics and Analysis. Retrieved from
https://www.eia.gov/state/analysis.php?sid=WY
EPA. (2018). Coal Ash (Coal Combustion Residuals, or CCR). Retrieved from: https://www.epa.gov/coalash
EPA. (2019). Technologically Enhanced Naturally Occurring Radioactive Materials (TENORM). Retrieved from https://www.epa.gov/radiation/technologically-enhanced-
naturally-occurring-radioactive-materials-tenorm
Erickson, C. (2019, August 06). Judge approves sale of Blackjewel coal mines to Contura. Retrieved from https://trib.com/business/energy/judge-approves-sale-of-
blackjewel-coal-mines-to-contura/article_8bff47ff-a705-55fe-86d5-a00f5007bfe5.html
Fladager, G. (2016, January 25). Proposed rare earth mine suspended indefinitely. <i>Casper Star Tribune</i> .
Grossman, G. M., Helpman, E., Oberfield, E., & Sampson, T. (2017). The productivity slowdown and the declining labor share: A neoclassical exploration (No. w23853).
National Bureau of Economic Research.
Haque, N., Hughes, A., Lim, S., & Vernon, C. (2014). Rare earth elements: Overview of mining, mineralogy, uses, sustainability and environmental impact. <i>Resources</i> , 3(4),
614-635.
MSHA (2019). Interagency Memorandum Between MSHA, OSHA, and the United States Department of Labor. Retrieved from https://www.msha.gov/msha-and-osha-
memorandum memorandum between work, oork, und the onited states bepartment of Labor. Retrieved from https://www.hisha.gov/hisha-ana-osha-
Jenkins, H., & Yakovleva, N. (2006). Corporate social responsibility in the mining industry: Exploring trends in social and environmental disclosure. Journal of cleaner
production, 14(3-4), 271-284.
Jonek-Kowalska, I. (2017). Environmental costs of mining production in the perspective of the mine lifecycle. In <i>4th BECI International Conference on Business and</i>
Economics (pp. 80-90).
Jones, N. R. (2010). Genesis of thick coal deposits and their unique angular relationships: Powder River Basin, Wyoming(Rep. No. Report of Investigations No. 60).
Wyoming State Geological Survey.
Kanazawa, Y., & Kamitani, M. (2006). Rare earth minerals and resources in the world. <i>Journal of alloys and compounds, 408,</i> 1339-1343.
Laurent, A., Olsen, S. I., & Hauschild, M. Z. (2010). Carbon footprint as environmental performance indicator for the manufacturing industry. CIRP annals, 59(1), 37-40.
Li, X., Chen, Z., Chen, Z., & Zhang, Y. (2013). A human health risk assessment of rare earth elements in soil and vegetables from a mining area in Fujian Province, Southeast
China. Chemosphere, 93(6), 1240-1246.
Long, K. R., Van Gosen, B. S., Foley, N. K., & Cordier, D. (2012). The principal rare earth elements deposits of the United States: a summary of domestic deposits and a
global perspective. In Non-Renewable Resource Issues (pp. 131-155). Springer, Dordrecht.
Morrison, W. M., & Tang, R. (2012). China's rare earth industry and export regime: economic and trade implications for the United States.
National Energy Technology Labratory (NETL). (2019). Rare Earth Elements 2019 Project Portfolio(Publication). U.D. Department of Energy.
Pagano, G., Aliberti, F., Guida, M., Oral, R., Siciliano, A., Trifuoggi, M., & Tommasi, F. (2015). Rare earth elements in human and animal health: state of art and research
priorities. <i>Environmental research, 142,</i> 215-220.
Paul, J., & Campbell, G. (2011). Investigating Rare Earth Element Mine Development in EPA Region 8 and Potential Environmental Impacts (Tech. No. EPA Document
-908R11003). Environmental Protection Agency.
Rodriguez-Planas, N. (2004). Signaling in the Labor Market: New Evidence on Layoffs and Plant Closings.
Seredin, V. V., & Dai, S. (2012). Coal deposits as potential alternative sources for lanthanides and yttrium. International Journal of Coal Geology, 94, 67-93.
United States of America, Energy Information Agency, Energy Analysis. (2019). Annual Energy Outlook 2019. U.S. Department of Energy.
Wamsted, D., Feaster, S., & Schlissel, D. (2019). Coal Outlook 2019 Domestic Market Decline Continues (Issue brief). Institute for Energy Economics and Financial Analysis.
Weng, Z. H., Jowitt, S. M., Mudd, G. M., & Haque, N. (2013). Assessing rare earth element mineral deposit types and links to environmental impacts. Applied Earth
Science, 122(2), 83-96.
Wyoming Department of Revenue. (2019). Severance Tax Filing Information. Retrieved from http://revenue.wyo.gov/mineral-tax-division/severance-tax-filing
-information

Nyoming Injury and Violence Prevention Program. (2018). Suicide in Wyoming (Issue brief 2018). Wyoming: Wyoming Department of Health. Nyoming State Geological Survey (WSGS). (2018). Coal Production & Mining. Retrieved from https://www.wsgs.wyo.gov/energy/coal-production-mining